# Preventing Skin Injury

CONTINUED FROM OTHER SIDE

- ◆ Cold Be sure to dress warmly to prevent frostbite if you are out in cold weather for long periods of time. Dressing in layers of clothing will provide extra warmth. Avoid putting frozen foods on your lap.
- ◆ Fever Your skin tolerances can change due to the increased body temperature that occurs with a fever. You will need to shorten the time you lay in one position. Check skin extra carefully.

# Body weight

- ◆ Too much Being overweight can cause increased pressure on bony prominences. Delayed healing may occur because there are fewer blood vessels in fat tissue.
- ◆ Too little Excess pressure over bony prominences may occur because there is less padding (muscle and fat) over these surfaces. In addition, underweight persons may lack the proper nutrition to maintain healthy skin.

## Clothing

Proper fit is important. Avoid sitting on seams and back pockets, and always check your skin carefully after wearing new shoes or clothing.

- ◆ Too loose Loose clothing can form wrinkles that put pressure on your skin.
- ◆ Too tight Overly tight clothing can hinder circulation.

### **Alcohol**

Overindulgence in alcohol—or any other drug—may interfere with attention to your personal care needs. For example, while under the influence you might forget to turn yourself, or be too uncoordinated to transfer yourself properly.

### Stress

Stress and depression can have a similar effect by causing you to lose interest in your personal care and pay less attention to your skin and general health.

# Spasticity

Spasticity may cause your arms and/or legs to bump against an object, or to fall off your armrest or footrest, and be injured. Spasms may cause your skin to rub against something (for example, the sheets on your bed), which could produce an open sore.

# UW Medical Center Spinal Cord Injury Clinic:

- ◆ Maria Reyes, MD, Attending Physician.
- ◆ Rehabilitation Clinic nurses 206-598-4295.

# Harborview Medical Center Spinal Cord Injury Clinic:

- $\blacklozenge$  Barry Goldstein, MD, PhD, Attending Physician
- ◆ Rehabilitation Clinic nurses 206-744-2581

The Northwest Regional Spinal Cord Injury System is funded by grant number H133N060033 from the National Institute on Disability and Rehabilitation Research (NIDRR) in the U.S. Department of Education.

© Northwest Regional Spinal Cord Injury System, 1992 Revised 1998, 2006,

Authors: Ginger Kawasaki, CRRN, and Cathy Warms, ARNP.

http://sci.washington.edu

# Staying Healthy After a Spinal Cord Injury

# MAINTAINING HEALTHY SKIN PART II

# Northwest Regional SCI System

# **UW** Medicine

### **Department of Rehabilitation Medicine**

University of Washington Medical Center 1959 NE Pacific St. • Box 356490 Seattle, WA 98195

> Harborview Medical Center 325 Ninth Ave. • Box 359612 Seattle, WA 98104

# Skin Inspection

The only way to know if your skin is healthy and intact is to look at it regularly. In areas where sensation (feeling) is decreased, skin inspection is essential and should become a habit. Plan it as a part of your regular daily routine, during a time when you are undressed anyway — such as after a shower, before dressing in the morning or after undressing in the evening. Daily skin inspection is necessary.

If you are unable to see some parts of your body, use a mirror or teach another person to check your skin for you. Long handled mirrors and other specially designed mirrors are available. Check all of your bony prominences, or areas where the bones protrude slightly below the skin (see illustrations at right for the locations and names of these areas).

## What to Look For

Look for any reddened areas, rashes, cuts, bruises, scrapes, or indentations from seams or elastic binding. Check also for blisters, bumps, insect bites, dry flaky skin or pimples. Feel your skin for any thickening or change in texture, especially over bony areas. Check toenails for any redness or pus formation around the end of the nail.

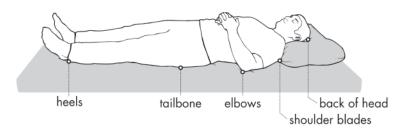
Whenever you notice a problem, try to figure out its cause and make any changes necessary to prevent further problems. The first step in curing any skin problem is to eliminate the cause.

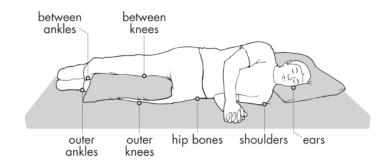
# Preventing Skin Injury

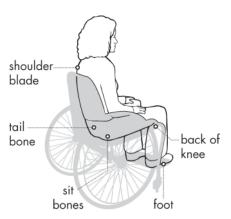
### Pressure releases

Are you changing your position often enough to relieve pressure over bony prominences?

In both bed and wheelchair, change your position according to your skin tolerance. (For information on establishing skin tolerance, see our "Pressure Sores" pamphlet.) Pressure releases in a wheelchair can be done by pushing straight up, leaning side to







side, bending forward over your knees, reclining the seat of your electric wheelchair or having someone tilt you back in your manual chair. Always use your wheelchair cushion.

In bed, body parts can be padded with pillows to keep bony prominences free of pressure. Place a pillow between the knees while sleeping on your side to prevent skin-to-skin contact and increase air circulation between the legs (see illustration above). Get into the habit of checking your body position for correct alignment and pressure-free positioning of bony prominences.

### Equipment

Are you using the best equipment? Does it fit you properly? Here are some concerns:

- ◆ Wheelchair Does it support your back? Are your footrests the right height? Are you using the best wheelchair cushion?
- ◆ **Bed** Are you using a good mattress?

- ◆ **Leg bags** Are the straps too tight?
- ◆ External catheters Is the correct size being used? Is it being changed frequently enough?
- ◆ **Splints/Braces** Do they fit properly? Do you do skin checks after wearing them?

### Temperature

Extremes of temperature call for extra caution in protecting your skin:

◆ Heat — Avoid sunburn by covering up or using sunblock. Don't put plates of hot food on your lap without protecting your skin. When riding in a car, keep your feet away from the heat outlet and check vinyl seats before you sit on them to make sure they aren't too hot. Any exposed pipes in your kitchen or bathroom sink should be wrapped to protect your legs from burns. When you go camping, protect your feet by sitting a safe distance from the campfire.